Umpire Manual for BWF LiveScore



tournamentsoftware.com helpdesk@tournamentsoftware.com 12/08/2014

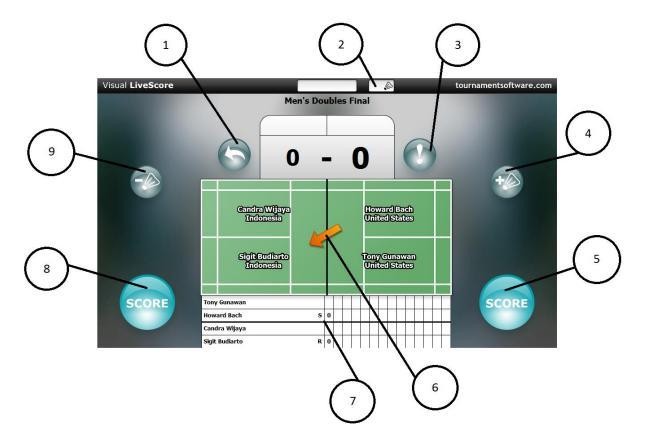
Contents

Umpire	
Layout	
How to run a match	
Line-call challenges	
Operator	
Setup for Line-call challenges	9



Umpire

Layout



- 1. Undo button
- 2. Shuttle counter
- 3. Misconduct
- 4. Increase shuttle counter
- **5.** Player(s) at your right side scores
- 6. Service indicator
- **7.** Score history
- 8. Player(s) at your left side scores
- 9. Decrease shuttle counter

How to run a match

Step 1: Match-control will put the players on court

Step 2: Click on the green arrow to start the match. If one of the players does not show up, you can press WALKOVER to record a walkover and send this back to match-control



Step 3: Select team on right side



Step 4: Select server



Step 5: Select receiver (only in doubles)



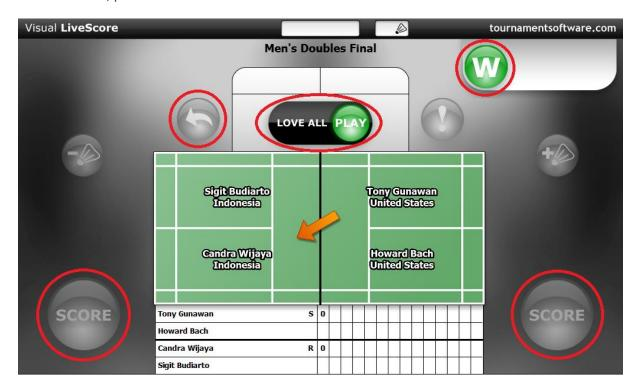


If you select an incorrect server (step 4), or where the player is serving, use the undo button to make the choices again. The undo button can be used anytime, except before and after a match.


Step 6: Click on W to start the warm-up

Step 7: When the players are ready for the match, click on LOVE ALL PLAY

Step 8: Use the left and right SCORE buttons during the matches to record the score. If you need to correct a score, press UNDO



Use the Misconduct (3) menu to record one of the following options:



When the match has finished you have to confirm the scores.



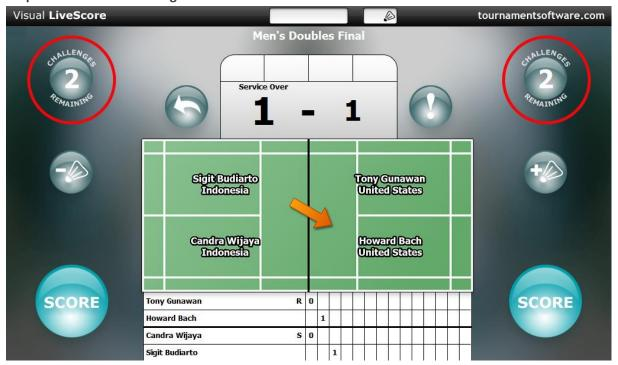
The match result will be sent to match-control after you click "Yes". The screen will be grayed-out after you have confirmed the match. You are now ready.



Line-call challenges

Only the court with the Instant Review system in place will have two extra buttons for challenging a line call.

Step 1: Click on the Challenge button



Step 2: Select if the challenge was **Successful**, **Unsuccessful** or **No Decision**.



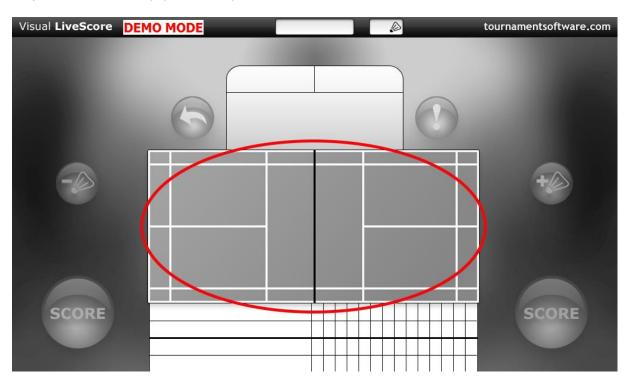
If the player/pair's challenge is successful they retain the right to challenge. You can always undo the challenge by using the **Undo** button.



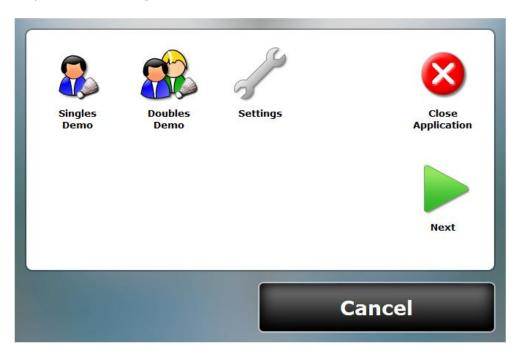
Operator

Setup for Line-call challenges

Step 1: Click on the empty court to open the menu.



Step 2: Click on settings



Step 3: Tick **Challenge** and click on **OK** to finish the setup.

